





NGAMILAND SUSTAINABLE LAND MANAGEMENT PROJECT

"Mainstreaming SLM in Rangeland Areas of Ngamiland- District Landscapes for Improved Livelihoods"

Project Steering Committee (PSC) Meeting
Thursday 5th July, 2018
Maun Lodge
0900 Hours

BOARD DOCUMENTS

TABLE OF CONTENTS

TABLE OF CONTENTS	2
MEETING AGENDA	
LIST OF ACRONYMS	
MINUTES OF 2018 QUARTER 1 PSC MEETING	
ANNEX TO MINUTES	
Annex 1: 2018 Quarter 1 Progress Report	
2018 QUARTER 2 PROGRESS REPORT	
Request for Increased ASL	36
Approved Annual Workplan and Budget 2018	37

MEETING AGENDA

NGAMILAND SUSTAINABLE LAND MANAGEMENT PROJECT

"Mainstreaming SLM in Rangeland Areas of Ngamiland- District Landscapes for Improved Livelihoods"

Project Steering Committee Meeting
Thursday 5th July, 2018
Maun Lodge
0900 Hours

Time	Item	Responsible person
0900	Prayer	Volunteer
0900-0905	Introductions	Chairperson / Self introductions
0905-0910	Adoption of Agenda	Chairperson
0910-0910	Apologies for Absence	PMU
0910-0920	Welcome Remarks	Chairperson / Co-Chairperson
0920-0940	Minutes of the meeting of 27 th March, 2018	Chairperson
0940-0945	Action items	PMU
0945-1030	Progress Report 2018 Quarter 1 & Project Delivery against Project Document Targets	Project Coordinator & IPs (DFRR, DAP, DCP, DVS, DEA, TLB, BMC, LEA)
1030-1045	Health Break	All
1045-1130	Progress Report 2018 Quarter 1 & Project Delivery against Project Document Targets	Project Coordinator & IPs (DFRR, DAP, DCP, DVS, DEA, TLB, BMC, LEA)
1130-1215	Request for Additional Funding	PMU
1215-1230	Closing Remarks	Co-Chairperson

LIST OF ACRONYMS

ASL	Allocated Spending Limit		
AWP	Annual Work Plan		
BMC	Botswana Meat Commission		
CA	Conservation Agriculture		
СО	Country Office		
DAP	Department of Animal Production		
DCP	Department of Crop Production		
DDC	District Development Committee		
DEA	Department of Environment Affairs		
DFRR	Department of Forestry and Range		
	Resources		
DLUPU	District Land Use Planning Unit		
DNMM	Department of National Museum and		
	Monuments		
DVS	Department of Veterinary Services		
DWNP	Department of Wildlife and National		
	Parks		
EIA	Environmental Impact Assessment		
EMP	Environmental Management Plan		
GEF	Global Environment Facility		
GIS	Geographic Information System		
HVFA	Haina Veld Farmers Association		
IPs	Implementing Partners		
IRA	Integrated Range assessment		
KAZA – TFCA	Kavango Zambezi Transfrontier		
	Conservation Area		
LEA	Local Enterprise Authority		
MoA	Ministry of Agricultural Development		
	and Food Security		
MENT	Ministry of Environment, Natural		
	Resources Conservation and Tourism		
MOMS	Management Oriented Monitoring		
	Systems		
MTR	Mid Term Review		
NAMA	Nhabe Agricultural Management Association		
NEF	National Environment Fund		
NWDC	North West District Council		
NWIFA	North West Integrated Farmers		
	Association		

ODC	Office of the District Commissioner	
ORI-UB	Okavango Research Institute-University	
	of Botswana	
PIR	Project Implementation Report	
PMU	Project Management Unit	
PRA	Participatory Rural Appraisal	
PSC	Project Steering Committee	
PSUBH	Peter Smith University of Botswana	
	Herbarium	
SLM	Sustainable Land Management	
TAC	Technical Advisory Committee	
TLB	Tawana Land Board	
TRG	Technical Reference Group	
ToCaDi	Trust of Community Development	
	Initiatives	
UNDP	United Nations Development	
	Programme	
UNDP CO	United Nations Development	
	Programme Country Office	
UNRC&RR	United Nations Resident Coordinator	
	and Resident Representative	

MINUTES OF 2018 QUARTER 1 PSC MEETING

NGAMILAND SUSTAINABLE LAND MANAGEMENT PROJECT

"Mainstreaming SLM in Rangeland Areas of Ngamiland- District Landscapes for Improved Livelihoods"

Minutes of Project Steering Committee (PSC) Meeting
Quarter One, 2018
Maun Lodge

27th March 2018 0900 Hrs

Present at the meeting;

	NAMES	POSITION	ORGANISATION	EMAIL	PHONE
1	Thabang Botshoma	DPS	MENT	tbatshoma@gov.bw	3647901
2	Dr. Oldman Koboto	E&CCS	UNDP	oduetse.koboto@undp.org	3633711
3	Dr. Odirileng Thololwane	DVO	DVS	o.thololwane@gov.bw	72228009
4	Refilwe M. Tsetse	PFRRO-I	DFRR	ktsetse@gov.bw	3954050
5	Peter Olekantse	PFRRO-I	DFRR	polekantse@gov.bw	6862455/ 74006814
6	Patrick P. Boitshwarelo	DCPO	MOA	pboitshwarelo@gov.bw	6863080 / 73030990
7	Kebaabetswe Keoagile	PNRO	DEA-GABS	kebkeoagile@gov.bw	73132473
8	Wave Kashweeka	svo	DVS	wkasheeka@gov.bw	6860138
9	Chief Tsholofelo	swo	DWNP	Dwnp.maun.research@gmail.com	73007172
10	Baagi P. Chilume	DAPO	DAP-MOA	bchilume@gov.bw	72169997
11	Rikodja Muzeu	CI	UNDP	Rikondja.muzeu@undp.org	73389217
12	Dineo Gaborekwe	РО	UNDP	Dineo.gaborekwe@undp.org	72719031
13	Toyin Kolawole	Associate Professor	ORI	ttolawolw@ub.ac.bw	72302491
14	Khulekani Mpofu	CNRP	MENT	khmpofu@gov.bw	3902050

15	Kabelo Magobadi	SSFO	DFRR	kmagobadi@gov.bw	6862455 / 72751604
16	Jobe Manga	DEC	DEA	jmanga@gov.bw	7333528
17	Siyoka Simasiku	Executive Director	NCONGO	director@ncongo.info.bw	6862851
18	Innocent L. Magole	NPC	SLM	Innocent.magole@undp.org	6840254 / 76298020
19	Belda Q Mosepele	РО	UNDP/SLM	beldamosepele@undp.org	6840253
20	Loveness Godisamang	Fin & Admin	SLM	Loveness.godisamang@undp.org	73007172
21	Gaone Ramogwera	CI	SLM	gaone.ramogwera@undp.org	71533884
22	Kewaone Thokaletso	CI	SLM	Kewaone.thokaletso@undp.org	6840255

Absent with Apology:

- > Acting Kgosi Kgolo, Tawana Tribal Authority
- ➤ TLB
- Director, DFRR
- ➤ DC

AGENDA NO	ITEM	ACTION
1.	INVOCATION Prayer was offered by Mr Jobe Manga, the District Environmental Coordinator for Department of Environmental Affairs.	INFORMATION
2.	The meeting was chaired by Mr Thabang Botshoma Deputy Permanent Secretary from Ministry of Environment, Natural Resources Conservation and Tourism, and co-chaired by Dr Oduetse Koboto, Head of Environmental Potfolio at UNDP. All attendees introduced themselves and the Ngamiland SLM Project Coordinator introduced Mrs Belda Mosepele as the new Project Officer. He said Mrs Mosepele is not entirely new to the Project because at her immediate past job as the District Environmental Coordinator, she was a members of the PSC.	INFORMATION

3.	ADODTION OF ACENDA	
э.	ADOPTION OF AGENDA	
	The agenda was adopted with an addition of apologies as an	
	item on the agenda.	INFORMATION
4.	WELCOME REMARKS	
	Welcome remarks were given by Mr Botshoma. He welcomed	
	everyone to the meeting and emphasized the importance of all	INFORMATION
	project partners regular attendance of the PSC meetings. He	
	raised concern about the representation of the main IP, DFRR not being at the highest level.	
	being at the highest level.	
5.	MINUTES OF PREVIOUS MEETING	
	The minutes of the previous meeting were accepted as	
	a true record with modifications suggested as follows:	
	Dago C. Action item number 1 line 2.	INFORMATION
	Page 8 Action item number 1 line 2; Its written conveyed but is should be connived Page 8	
	,	
	Page 8 Action item number 2 line 2; Its written won but it should be awarded to	
	Tis written won but it should be awarded to	
	Page 9 line 5;	
	Its written 'felt' it should be 'observed'	
	In the previous meeting the chairperson's name is 'Sonny' not	
	'Solly'	
		INFORMATION
	ADOPTION OD THE MINUTES	
	Mr Peter Olekantse from DFRR proposed that the minutes be	
	adopted as a correct record and was seconded by Mr Baagi	
	Chilume from DAP.	
	ACTION ITEMS	
	1.District consultations on NG3 to continue	INFORMATION
	Its ongoing. A tour of NG3 was undertaken by the PMU.	
	2.Resolve all the outstanding permits and waivers for the Lake	
	Ngami wood and charcoal production	

	 Done, Project Brief for Lake Ngami wood and Charcoal production submitted to DEA and request for EIA exemption submitted to MENT, waiting for response from the Ministry 3.Prepare draft Sustainable and Exit plan for SLM activities Ongoing. 4.Communicate date for next PSC meetings in 2018 Done, as we are having the first one now. 	ACTION
	 Some PSC members questioned if the charcoal production project at Lake Ngami needed an EIA since an EMP for the same area was completed recently in 2016. The meeting was advised that the determination on whether to undertake an EIA or not rested with DEA and therefore LNCT needed to follow the required procedure. PMU was advised that LNCT should be guided to make sure that the Project Brief sent to DEA contains proper 	INFORMATION
6.	information. It was agreed that DPS should assist with the EIA exemption process at Ministry level. PROGRESS REPORT	ACTION
0.	The project Manager Mr Innocent Magole presented the progress report as follows; Project Budget and Delivery Summary • Total funds allocated for the year is U\$\$660,000 and so far U\$\$89,390.52 (13.5%) has been spent against a target of 25%. He explained that the first quarter is usually slow and assured the PSC that delivery will gain more traction in the second quarter. • He explained that initially the budget was U\$\$330 000.00 and there was a request for adjustment to U\$\$660,000.00	INFORMATION

NARRATIVE REPORT

Component 1: Activities on track

Output 1.1 Developing of local level land use plans is on track.

- PRA's for Lake Ngami and Tsodilo has been undertaken.
- Feedback workshops for Tsodilo local level land use undertaken on the 27-28 February 2018.

Output 1.2 Improved range management and mixed livelihood system are piloted is on track.

- A benchmarking trip for biomass management has been undertaken.
- Training of 20 LNCT members on charcoal production and the use of wood cutting machines.
 - Project Brief for Wood & Charcoal production submitted to DEA, EIA exemption requested from MENT
- Consultative meeting for Tsodilo hills Heritage Challenge
 Lake Ngami Classic and Fish Festival held.

Output 1.3 Bush control program is piloted and provides financial incentives for controlled bush clearance is on track.

- 20 farmers trained in holistic land management undertaken from 1-13 may.
- 20 farmers trained on the use of chainsaws for bush clearing on the 30th May.
- Training of 30 farmers in holistic land management
- Bush encroachment equipment have been purchased for 16 villages with pilot sites, Tsodilo hills to Gwihaba caves route surveyed.

Output 1.4 Fire management strategy is piloted is done.

- 525 community members in the Tsodilo enclave trained in fire management courses.
- Using 2014 as a base year, fire affected area reduced by 60% in 2015 and reduced by 78% in 2016.

Output 1.5 System for monitoring of range conditions and productivity is in place.

 42 farmers were trained in CA and used it in the 2016/17 ploughing season. Additional 20 farmers were trained in Holistic land management. 20 CA Farmers trained in MOMS. • 2 community Trust and 3 farmers associations compromising 30 trained in Conservation Agreements.

Component 2: Activities on track

Output 2.1 A regional multi-stakeholder forum for facilitating dialogue on SLM is done.

- The Okavango Delta Wetlands Management Committee has been reconfigured and empowered to serve as the multi-stakeholder forum on SLM.
- SLM dialogue held in Maun on 22nd February in conjunction with World Wetlands Day's celebration.

Output 2.2 Improved access of farmers to markets for livestock products is on track.

 A feasibility study for NAMA community abattoir has commenced, inception report and scoping reports have been produced.

Output 2.3 Processing plant in Ngamiland increases quality and variety of locally processed beef products, allowing higher sales of livestock products and offtake (Supported through BMC cofinancing) is done.

- BMC increased slaughter capacity from 80-120 cattle/day in 2016.
- New private abattoir (Ngamiland Abattoir) opened that slaughters 100 cattle per day.
- 45 community members trained in leather works from 30th-3rd November and 4-15 December 2017.

Output 2.4 Product placement secured in local and regional markets (supported through BMC) is on track.

 Beef market secured in Mozambique exports started in 2016. Beef market secured in Angola but modalities to export yet to be finalized.

DISCUSSIONS

 DVS should consider ways of addressing stable fly and the tick so that the progress made in reducing veld fires are not in vain because people practice uncontrolled burning to reduce the stable fly and tick.

	 DVS to work together with DFRR to see if they can conduct prescribed burning to tackle the stable fly and tick before things get out of control DVS informed the meeting that the government has purchased spray machines and what is needed is for farmers is public education on good animal husbandry practices.
	PROGRESS ON MTR
	 Gender Analysis study on the project to commence in the second quarter.
	Some PSC members sought clarity on whether the elephants will not endanger the people during the Tsodilo Hills Heritage Challenge but it was clariid that there will be guides along the walk routes and that seeing wildlife on the walk will be an exciting adventure which will attack more people to register.
	 PSC members observed that the SLM activities are tangible and appreciated the project's interventions in the district.
	Some PSC members sought clarity on whether the Tsodilo Hill heritage Challenge requires an EIA and a project brief will be submitted to DEA for screening. PSC members commended the Ngamiland SLM Project for implementation of activities that have tangible results on the ground.
7.	DATE OF NEXT MEETING PMU will communicate the date for the next meeting.
8.	CLOSING REMARKS
	The closing remarks were given by Dr Oduetse Koboto from UNDP. He thanked everyone for their time, efforts and substantive comments and the guidance given to PMU. He added

	that IPs from government should see where they are infused in the project. He concluded by to commending the Project Manager and his team for the hard work and efforts towards the success of the project.	
9.	BENEDICTION Mr Manga the District Coordinator for Department of Environmental Affairs gave the benediction	

ACTION SHEET

Item no	Action item	Responsible entity	Due date	status
1.	LNCT to be guided to complete and submit Project Brief for Charcoal production EIA exemption to DEA.	PMU	Next meeting	Done
2.	DPS to follow up the LNCT charcoal production EIA exemption sent to the MENT	DPS	Next meeting	Done
3.	DVS to take measures to control stable fly and tick to avoid veld fires	DVS	Next meeting	Done
4.	Consultations with the communities on stable fly and tick controls to stop veld fires	PMU, DVS, DFRR	Next meeting	Done
6.	Complete and submit Project briefs for Tsodilo challenge and Lake Ngami Fishing challenge	DEA	Next meeting	Done

APPROVAL NOTE	
_	oject to corrections, if any, which would be recorded in the ing, the above captioned minutes are hereby approved as
Mr Thabang Botshoma (Chairperson)	Date:
 Dr Oduetse Koboto (Co-Chairperson)	Date:

ANNEXTO MINUTES	
Annex 1: 2018 Quarter 1 Progress Report	
	Page 16 of 42

PROGRESS REPORT

Quarter 1 - Year 2018 (and Project Activity Overview)

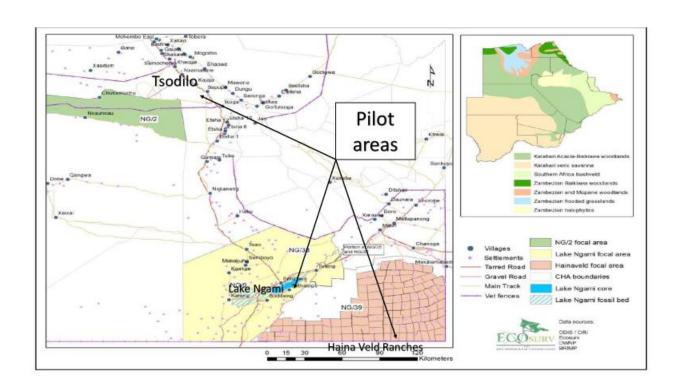
Project Name: Ngamiland Sustainable Land Management Project

Contacts:
Innocent Lefatshe Magole
National Project Coordinator
Tel: (+267) 6840254 Mobile: 76298020 / 72115400
Maun, Botswana
Email: innocent.Magole@undp.org
Website: www.undp.org









OUTLINE:

- 1. Standard Project Details
- 2. Project Interventions
- 3. Project Budget and Delivery Summary
- 4. Graphical Representation of Project Budget and Delivery
- 5. Disaggregated Delivery Report
- 6. Narrative Report
- 7. Progress on MTR Management Response Actions
- 8. Implementation Analysis

1. Standard Project Details:

Project Period	2014-2019	Total resources required	
ATLAS Award ID	00077645	Total resources allocated	US\$31,730,800.00 (In-kind)
ATLAS Project ID	00088298	GEF/UNDP	US\$4,081,000.00
PIMS#	4629	Government	US\$10,475,000.00
Start Date	01/03/2014	NGOs	US\$930,000.00
End date	31/03/2019	Other	US\$16,244,000.00
Management Arrangement	NEX		

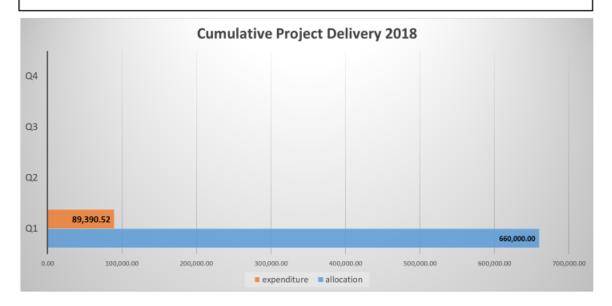
2. Project Interventions

- Component 1: Improve Range Management
 - · Develop local level land use plans for improved range management
 - · Diversify livelihood options
 - · Develop and pilot fire management strategy
 - · Monitor the range
- Component 2: Improve market incentives for livestock offtake and resource governance
 - · Setup multi-stakeholder to dialogue SLM issues
 - · Explore markets for Ngamiland beef & non beef products

3. Project Budget and Delivery Summary 2018

Total Funds allocated for the year	Total Expenditure: (Current Quarter)	Total Expenditure: (Cumulative Q1)	Target delivery	Current Delivery (%)
US\$660,000	US\$89,390.52	US\$89,390.52	25% (FOR QUARTER 1)	13.5% (FOR QUARTER 1)

4. Graphical Representation of Project Budget and Delivery



5. Disaggregated Delivery Report

Country Programme 2: By 2021 Botswana fully implements policies and programmes towards the achievement of Sustainable Goal targets and national aspirations

Project Outcome 1: Effective range management in over 1 million hectares improves range condition & flow of ecosystem services to support livelihoods o local communities in Ngamiland	Funds allocated (i.e. as per AWP)	Current Quarter Expenditure	Cumulative Expenditure from Q1	Current Delivery (%)
Output 1.1: Local level land use plans developed for Haina Veldt Ranches, Lake Ngami & Toteng/ Maun Ranches	85,000	33,493.60	33,493.60	39.4%
Output 1.2: Improved range management and mixed livelihoods systems are piloted in line with the land use plans	160,000	41,204.65	41,204.65	25.8%
Output 1.3: Bush control program is piloted and provides financial incentives for controlled bush clearance	75,000	13,040.70	13,040.70	17.4%
Output 1.4: Fire management strategy piloted	75,000	35,574.88	35,574.88	47.4%
Output 1.5: Development of system of range condition and productivity	32,000	8,450.22	8,450.22	26.4%
Sub total	427,000	49,354.75	49,354.75	11.6%

5. Disaggregated	d Delivery Re	eport		
Project Outcome 2: Effective resource governance frameworks and markets provide incentives for livestock off-tack and compliance with SLM.	Funds allocated (US\$)	Current Quarter Expenditure (US\$)	Cumulative Expenditure from Q1 (US\$)	Current Delivery (%)
Output 2.1: A regional multi-stakeholder forum for facilitating dialogue on SLM and mainstreaming SLM is created	56,000	17,742.87	17,742.87	31.6%
Output 2.2: Improved access of farmers to markets for livestock products	100,000	16,463.81	16,463.81	16.5%
Output 2.3: Processing plant in Ngamiland increases quantity & variety of locally processed beef products, allowing higher sales of livestock products and off-take(supported through BMC cofinancing)	40,000	0	0	0%
Output 2.4: Product placement secured in local and regional markets (supported through BMC co-financing)	22,000	0	0	0%
Sub total	218,000	34,206.68	34,206.68	15.7%
Project Management				
Project Management Supported	15,000	5,819.09	5,819.09	38.8%
<u>Sub total</u>	15,000	5,819.09	5,819.09	38.8%
TOTAL	660,000	250,591	595,390	78%

6. Narrative Report	STATUS KEY	On track/normal	Delayed/ Off track	Done
Component 1: Improve range management in over 200,000 ha to support liveliho	ods of local communitie	es in Ngamiland		
OUTPUT PROGRESS		Targets, baseline &	& indicators	Implementation Status:
Output 1.1: Local level land use plans developed for each pilot area Template for management plan for control farms prepared. PRAs for Lake Ngami Feedback workshop for Tsodilo local level land use plan undertaken 27-28 Februar		Baseline: 0 - No local level la Indicators: Land and use plat Target: 3 local level land use	n reports	ON TRACK
Output 1.2: Improved range management and mixed livelihood systems are p Benchmarking in Namibia for biomass mass management undertaken 19-28 th Apri Training of 20 LNCT members on charcoal production undertaken on 31 th July - 4 th Training of 20 LNCT members in the use of wood cutting machine scheduled for 2 Project Brief for Wood & Charcoal production submitted to DEA, EIA exemption Consultation meeting for Tsodilo Hills Heritage Challenge & Lake Ngami Classic	l August in Schithwa 27-30 th November requested from MENT	Baseline: Agricultural and Fis Indicators: Income from sale wood/charcoal/briquettes Target: Increase income hous quarter at the end of the project	of fire	ON TRACK
Output 1.3: Bush-control program is piloted and provides financial incentive clearance Training of 20 Farmers in holistic land management undertaken from 1-13th May. Training of 20 Farmers in the use of chainsaws farmers bush clearance undertaken Training of 30 Farmers in holistic land management from Lake Ngami Trust and N Trust undertaken 5-16th February	s for controlled bush n on 30 th May.	Baseline: 64,000Ha denuded riparian woodland lost around Indicators: Control farms set farmers Target: 40% in 4 ranches reh end, 200 m buffer reclaimed a project end	Lake Ngami. up, training of abilitated by project	ON TRACK

6. Narrative Report

Component 1: Improve range management in over 200,000 ha to support livelihoods of local communities in Ngamiland OUTPUT PROGRESS Targets, baseline & indicators Implementation Status: Output 1.4. Fire management strategy is piloted Baseline: Annual frequent fires Indicators: Fire frequency reduced to 1 525 community members in the Tsodilo enclave trained in fire DONE every three years, Cell phone early management courses. Using 2014 as a base year, fire affected area warning system reduced by 60% in 2015, and reduced by 78% in 2016 Target: Fire affected area reduced by 50% by end of project Output 1.5: System for monitoring of range condition and productivity is in Baseline: No monitoring of range Indicator: MOMS Logbook reports 42 farmers were trained in CA and used it in the 2016/17 ploughing ON TRACK Target: 60 farmers trained in CA, 20 season. Additionally 20 farmers were trained in Holistic land farmers trained in herd management management. 20 CA Farmers trained in MOMS Two Community Trusts and three Farmers Associations trained in Conservation Agreements

6. Narrative Report

OUTPUTPROGRESS	Targets, baseline & indicators	Implementati on Status:
Output 2.1: A regional multi-stakeholder forum for facilitating dialogue on SLM The Okavango Delta Wetland Management Committee has been reconfigured and empowered to serve as the multi-stakeholder forum for SLM. SLM dialogue held in Maun on 22nd February held in conjunction with World Wetlands Day's celebrations. Topic of discussion was 'Wetlands are	Baseline: Zero Platforms for SLM dialogue Indicator: Minutes of meetings and dialogues and shared documents and reports Target: 1 multi-stakeholder forum created	DONE
Output 2.2: Improved access of farmers to markets for livestock products A feasibility study for NAMA community abattoir has commenced, inception report and scoping report have been produced.	Baseline: Zero none beef product market Indicator: Feasibility study for non beef products market Target: 1 feasibility study on Community run abattoir for 2017	ON TRACK

6. Narrative Report

Component 2: Improve resource governance frameworks and provide market			
OUTPUT PROGRESS	Targets, baseline & indicators	Implementation Status:	
Output 2.3: Processing plant in Ngamiland increases quantity and variety of locally processed beef products, allowing higher sales of livestock products and offtake (supported through BMC co-financing) BMC increased slaughter capacity from 80 - 120 cattle/day in 2016. New private abattoir (Ngamiland Abattoir) opened that slaughters 100 cattle per day 45 community members trained in leather works from 30th October – 3rd November	Baseline: 80 cattle/day slaughter capacity Indicators: reports from private abattoirs and hides collection centers. Target: 200 cattle/day slaughter capacity by end of project	DONE	
Output 2.4. Product Placement secured in local and regional markets (supported through BMC co-financing) Beef market secured in Mozambique and export started in 2016. Beef market secured in Angola but modalities to export yet to be finalized	Baseline: No export of Ngamiland beef by BMC outside the country. Indicators: Trip reports to secure beef markets in the SADC region, Information on CBT.	ON TRACK	
	Target: 2 beef markets secured in SADC by end of project.		

7. Progress on MTR Management Response Actions

Recommendation	Status
1. Reduce area of land to under improved management (from a baseline of zero) from 1,000,000 ha to a more realistic 200,000 ha	Done: 2017 Quarter 1 PSC has endorsed recommendation, however, RBA has since advised that the Project retains the 1M Ha target
The PMU and implementing partners need to work more closely together, which will increase ownership, facilitating post-project sustainability and scaling-up.	On-track: 2017 AWP formulated with respective IPs, IPs reported on progress at both the 2017 first Quarter TRG & PSC meetings. PSC meeting agenda reflects IPs presenting on progress
The non-beef livestock products should be taken to include small-stock and work begun urgently to enable women to benefit from the project.	On-track: ToR for NAMA Abattoir Feasibility study includes component on small stock. Leather collection centers for both cattle & goat skin are being established in Seronga, Shakawe, Gumare & Sehithwa, sites and host organizations have been identified. Gender Analysis Study on the Project underway
4. The TRG should return to being the technical advisory system for the PSC, reducing the frequency of meetings and the number of members.	Done: TGR now meets quarterly
5. PSC / TRG and others should review whether to continue project activities on cropland areas. If support is being continued, the emphasis should shift away from solely on conservation agriculture to a wider range of SLM technologies.	On-track: Production of seedlings for around the home tree planting on course, tree thinning at Lake Ngami has commenced. Tree thinning at the control farms has commenced. MOMs training for 20 Conservation Agriculture Farmers undertaken on 26-28 June 2017
6. PSC need to define missing targets in results framework now the IRA has been completed.	On-track: Stocking rate of commercial farms to increase from 16Ha/LSU to 8Ha/LSU
7. The UNDP CO need to make concerted efforts to fully support the project.	On-track: CO has attended all PSC meetings, procurement turn around has reduced

8. Implementation Analysis - Challenges, Opportunities, Lessons & Recommendations

Challenges

Control of Stable Fly and Ticks using fire by Farmers reverses gains made over the last two years in reducing the frequency and extent of wild fires

Opportunities

- Recruitment of Project Officer in March 2018 allows the Project to operate at full complement

Adaptive management being implemented to enhance delivery of outcomes

- Use of combined events that covers different subcomponents of the project

Actions necessary for consolidation and sustainability of results

- More publicity for project activities through the media.

8. Implementation Analysis - Challenges, Opportunities, Lessons & Recommendations

Lessons learnt

PRA feedback workshop for Tsodilo has unearthed clear examples of the usefulness of bottom up approach in development

Recommendations (by Project Team & Project Board)

 Continued support from senior government officials is crucial to enhance scaling up of piloted practices and their sustainability



2018 QUARTER 2	PROGRESS REPOR	Т	
			Page 26 of 42

PROGRESS REPORT

Quarter 2 - Year 2018 (and Project Activity Overview)

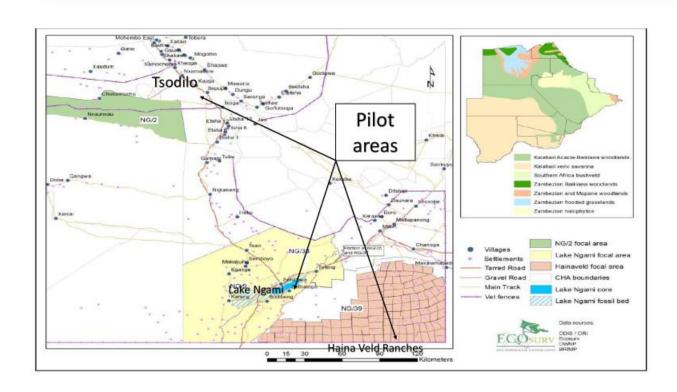
Project Name: Ngamiland Sustainable Land Management Project

Contacts:
Innocent Lefatshe Magole
National Project Coordinator
Tel: (+267) 6840254 Mobile: 76298020 / 72115400
Maun, Botswana
Email: innocent.Magole@undp.org
Website: www.undp.org









OUTLINE:

- 1. Standard Project Details
- 2. Project Interventions
- 3. Project Budget and Delivery Summary
- 4. Graphical Representation of Project Budget and Delivery
- 5. Disaggregated Delivery Report
- 6. Narrative Report
- 7. Progress on MTR Management Response Actions
- 8. Implementation Analysis

1. Standard Project Details:

Project Period	2014-2019	Total resources required	
ATLAS Award ID	00077645	Total resources allocated	US\$31,730,800.00 (In-kind)
ATLAS Project ID	00088298	GEF/UNDP	US\$4,081,000.00
PIMS#	4629	Government	US\$10,475,000.00
Start Date	01/03/2014	NGOs	US\$930,000.00
End date	31/03/2019	Other	US\$16,244,000.00
Management Arrangement	NEX		

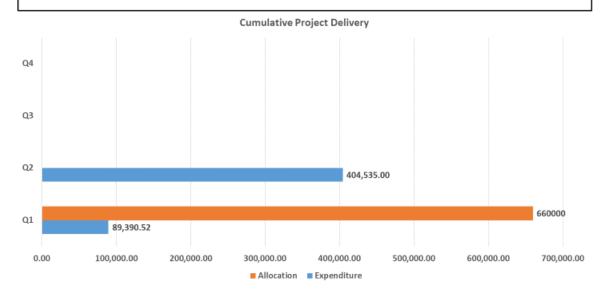
2. Project Interventions

- Component 1: Improve Range Management
 - · Develop local level land use plans for improved range management
 - · Diversify livelihood options
 - · Develop and pilot fire management strategy
 - · Monitor the range
- Component 2: Improve market incentives for livestock offtake and resource governance
 - · Setup multi-stakeholder to dialogue SLM issues
 - · Explore markets for Ngamiland beef & non beef products

3. Project Budget and Delivery Summary 2018

Total Funds allocated for the year	Total Expenditure: (Current Quarter)	Total Expenditure: (Cumulative Q2)	Target delivery	Current Delivery (%)
US\$660,000	US\$315,144.48	US\$404,535	50% (FOR QUARTER 2)	61% (FOR QUARTER 2)

4. Graphical Representation of Project Budget and Delivery



5. Disaggregated Delivery Report

Project Outcome 1: Effective range management in over 1 million hectares improves range condition & flow of ecosystem services to support livelihoods

o local communities in Ngamiland				
	Funds allocated (i.e. as per AWP)	Current Quarter Expenditure	Cumulative Expenditure from Q1	Current Delivery (%)
Output 1.1: Local level land use plans developed for Haina Veldt				
Ranches, Lake Ngami & Toteng/ Maun Ranches	85,000	9,998.12	43,493.60	51.17%
Output 1.2: Improved range management and mixed livelihoods				
systems are piloted in line with the land use plans	160,000	70,011.88	111,204.65	69.50%
systems are proced in fine with the failed use plans	100,000	70,011.00	111,204.03	05.50%
Output 1.3: Bush control program is piloted and provides financial				
incentives for controlled bush clearance	75,000	49,899.30	63,040.70	84.05%
Output 1.4: Fire management strategy piloted	75,000	35,091.40	70,574.88	94.10%
Output 1.5: Development of system of range condition and				
productivity	32,000	0.00	8,450.22	26.41%
Sub total	427,000	165,000.70	296,764.05	69.50%

5. Disaggregated Delivery Report Project Outcome 2: Effective resource governance frameworks and markets provide incentives for livestock off-tack and compliance with SLM. Cumulative (Current Quarter Expenditure from Delivery Funds allocated(US\$) Expenditure Q1 (%) US\$) (US\$) Output 2.1: A regional multi-stakeholder forum for facilitating dialogue on SLM and mainstreaming SLM is created 15,011.42 32,742.87 58.47% Output 2.2: Improved access of farmers to markets for livestock products 100,000 14,996.58 31,463.81 31.46% Output 2.3: Processing plant in Ngamiland increases quantity & variety of locally processed beef products, allowing higher sales of livestock 19,998.20 20000 products and off-take(supported through BMC co-financing) 40,000 50% Output 2.4: Product placement secured in local and regional markets (supported through BMC co-financing) 22,000 14,022.30 14000 Sub total 218,000 64,028.50 98,206.68 45.05% Project Management Project Management Supported 15,000 3,745.18 9,564.27 63.76% 3,745.18 Sub total 15,000 9,564.27 63.76%

6. Narrative Report	STATUS KEY	On t	rack/normal	Delayed/ Off track	Done
Component 1: Improve range management in over 200,000 ha to support livelihood	ds of local communities in	n Ngam	iland		
OUTPUT PROGRESS	Targets, base	Implementation Status:			
Output 1.1: Local level land use plans developed for each pilot area			Baseline: 0 - No lo	cal level land use plans	
Template for management plan for control farms prepared. PRAs for Lake Ngami an	d Tsodilo undertaken		Indicators: Land a	nd use plan reports	ON TRACK
			Target: 3 local leve project end		
Output 1.2: Improved range management and mixed livelihood systems are pilo	ted		Baseline: Agricultu	ıral and Fishing	
Benchmarking in Namibia for biomass mass management undertaken 19-28th April			livelihoods		
Training of 20 LNCT members on charcoal production undertaken on 31st July - 4th A	August in Schithwa		Indicators: Income wood/charcoal/brig	ON TRACK	
Training of 20 LNCT members in the use of wood cutting machine scheduled for 27-	30th November				
Project Brief for Wood & Charcoal production submitted to DEA, EIA exemption re-	quested from MENT		Target: Increase in income by one quar		
Consultation meeting for Tsodilo Hills Heritage Challenge & Lake Ngami Classic an	d Fish Festival held		project		
Memorandum of Agreements signed between Tsodilo Trust and CSA Concepts (Jwaneng Bush Walk) for the Tsodilo Heritage Challeng on 12th June 2018. Memorandum of Agreement between Lake Ngami Conservation Trust and Botswana Anglers Association vet to be signed.					
Output 1.3: Bush-control program is piloted and provides financial incentives f	or controlled bush clear	ance		a denuded in ranches,	
Training of 20 Farmers in holistic land management undertaken from 1-13th May.			Lake Ngami.	woodland lost around	
Training of 20 Farmers in the use of chainsaws farmers bush clearance undertaken on 30th May.			Indicators: Contro	ON TRACK	
Training of 30 Famers in holistic land management from Lake Ngami Trust and Nxa undertaken 5-16th February	mers in holistic land management from Lake Ngami Trust and Nxaraga Development Trust February				
Bush clearing equipment valued at USD20,000 purchased and donated to 15 village	s. Equipment used to clea	ar	Target: 40% in 4 r project end, 200 m	anches rehabilitated by buffer reclaimed at	

6. Narrative Report

Component 1: Improve range management in over 200,000 ha to support livelihoods of local communities in Ngamiland

OUTPUT PROGRESS	Targets, baseline & indicators	Implementation Status:			
Output 1.4. Fire management strategy is piloted 525 community members in the Tsodilo enclave trained in fire management courses. Using 2014 as a base year, fire affected area reduced by 60% in 2015, and reduced by 78% in 2016. Additional fire fighting equipment worth US\$40,000 was purchased and donated to 11 villages of the Tsodilo Enclave area.	Baseline: Annual frequent fires Indicators: Fire frequency reduced to 1 every three years, Cell phone early warning system Target: Fire affected area reduced by 50% by end of project	DONE			
Output 1.5: System for monitoring of range condition and productivity is in place 42 farmers were trained in CA and used it in the 2016/17 ploughing season. Additionally 20 farmers were trained in Holistic land management. 20 CA Farmers trained in MOMS Two Community Trusts and three Farmers Associations trained in Conservation Agreements	Baseline: No monitoring of range Indicator: MOMS Logbook reports Target: 60 farmers trained in CA, 20 farmers trained in herd management	ON TRACK			

6. Narrative Report

Component 2: Improve resource governance frameworks at
--

OUTPUT PROGRESS	Targets, baseline & indicators	Implementati on Status:
Output 2.1: A regional multi-stakeholder forum for facilitating dialogue on SLM The Okavango Delta Wetland Management Committee has been reconfigured and empowered to serve as the multi-stakeholder forum for SLM. Regional SLM dialogue held in Maun 29 November- 1st December 2017 for over 200 participants from Botswana, Namibia & Zimbabwe. SLM dialogue held in Maun on 5th June held in conjunction with World Environment Day Day's celebrations. Topic of discussion was 'Lets beat plastic pollution'. Another community dialogue was held in Sehithwa on 30th May 2018. Topic for discussion was 'Beef Measles Campaign'.	Baseline: Zero Platforms for SLM dialogue Indicator: Minutes of meetings and dialogues and shared documents and reports Target: 1 multi-stakeholder forum created	DONE
Output 2.2: Improved access of farmers to markets for livestock products A feasibility study for NAMA community abattoir has been completed. The study recommends a multi-species abattoir with a throughput of 100 cattle equivalents per day. The estimated cost of construction is P80M. NAMA members have committed to a One-Man-One-Beast campaign to raise funds for the project. A benchmarking tour to South Africa by some NAMA members was undertaken on 19-29 April 2018	Baseline: Zero none beef product market Indicator: Feasibility study for non beef products market Target: 1 feasibility study on Community run abattoir for 2017	DONE

6. Narrative Report

Component 2: Improve resource governance frameworks and provide market						
OUTPUT PROGRESS	Targets, baseline & indicators	Implementation Status:				
Output 2.3: Processing plant in Ngamiland increases quantity and variety of locally processed beef products, allowing higher sales of livestock products and offtake (supported through BMC co-financing)	Baseline: 80 cattle/day slaughter capacity Indicators: reports from private abattoirs and hides collection centers.	DONE				
BMC increased slaughter capacity from 80 - 120 cattle/day in 2016. New private abattoir (Ngamiland Abattoir) opened that slaughters 100 cattle per day	Target: 200 cattle/day slaughter capacity by end of project					
45 community members trained in leather works from $30^{\rm th}$ October – $3^{\rm rd}$ November 2017	* *					
32 community members trained in advanced leather works 5-26th March 2018						
Output 2.4. Product Placement secured in local and regional markets (supported through BMC co-financing)	Baseline: No export of Ngamiland beef by BMC outside the country.					
Beef market secured in Mozambique and export started in 2016. Beef market secured in Angola but modalities to export yet to be finalized.	Indicators: Trip reports to secure beef markets in the SADC region, Information on CBT.	ON TRACK				
Meeting between Farmers and BMC organized to negotiate prices held on 25th April 2018 in Maun. BMC offered to increase price from P19.50/Kg to P23.00/Kg, but the Farmers rejected the offer.	Target: 2 beef markets secured in SADC by end of project.					

7. Progress on MTR Management Response Actions

Recommendation	Status
1. Reduce area of land to under improved management (from a baseline of zero) from 1,000,000 ha to a more realistic 200,000 ha	Done: 2017 Quarter 1 PSC has endorsed recommendation, however, RBA has since advised that the Project retains the 1M Ha target
The PMU and implementing partners need to work more closely together, which will increase ownership, facilitating post-project sustainability and scaling-up.	On-track: 2017 AWP formulated with respective IPs, IPs reported on progress at both the 2017 first Quarter TRG & PSC meetings. PSC meeting agenda reflects IPs presenting on progress
	On-track: ToR for NAMA Abattoir Feasibility study includes component on small stock. Leather collection centers for both cattle & goat skin are being established in Seronga, Shakawe, Gumare & Sehithwa, sites and host organizations have been identified. Gender Analysis Study on the Project underway
4. The TRG should return to being the technical advisory system for the PSC, reducing the frequency of meetings and the number of members.	Done: TGR now meets quarterly
5. PSC / TRG and others should review whether to continue project activities on cropland areas. If support is being continued, the emphasis should shift away from solely on conservation agriculture to a wider range of SLM technologies.	On-track: Production of seedlings for around the home tree planting on course, tree thinning at Lake Ngami has commenced. Tree thinning at the control farms has commenced. MOMs training for 20 Conservation Agriculture Farmers undertaken on 26-28 June 2017
PSC need to define missing targets in results framework now the IRA has been completed.	Done: Stocking rate of commercial farms to increase from 16Ha/LSU to 8Ha/LSU
7. The UNDP CO need to make concerted efforts to fully support the project.	On-track: CO has attended all PSC meetings, procurement turn around has reduced

8. Implementation Analysis - Challenges, Opportunities, Lessons & Recommendations

Challenges

 Outbreak of Foot and Mouth Disease in the Lake Ngami area reverses gains made promoting livestock production as a profitable undertaking. Farmers and Officer discouraged.

Opportunities

 Commodity based trade where all cattle are quarantined before slaughter allows for the cattle slaughtering to continue even under an FMD outbreak

Adaptive management being implemented to enhance delivery of outcomes

- Use of combined events that covers different subcomponents of the project

Actions necessary for consolidation and sustainability of results

More publicity for project activities through the media.

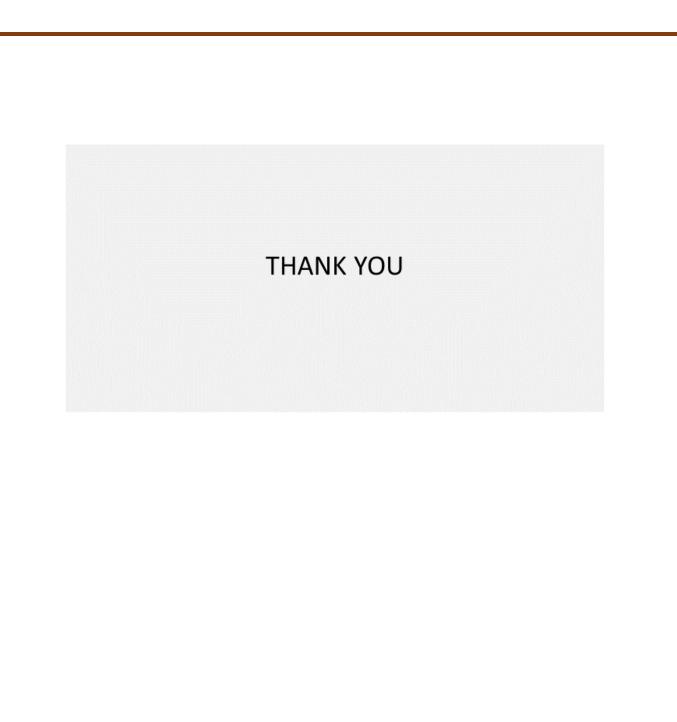
8. Implementation Analysis - Challenges, Opportunities, Lessons & Recommendations

Lessons learnt

 Benchmarking by farmers helps them to form partnerships that have potential to revolutionarize livestock farming in Ngamiland

Recommendations (by Project Team & Project Board)

 Continued support from senior government officials is crucial to enhance scaling up of piloted practices and their sustainability



Request for Increased ASL

Based on the current financial delivery of 61% in June 2018, it has become apparent that the approved budget of US\$660,000 will not be adequate to fulfil all the activities in the approved 2018 Annual Work Plan and Budget. The PMU is requesting approval from the PSC to request additional funding to cover the activities that were underbudgeted and would improve impact as per the table below:

Component	Activity	Current Budget (\$)	Additional Budget require (\$)
1.2. Improved range management and mixed livelihood systems are piloted	Purchase storage equipment to enable Lake Ngami Trust to improve wood and charcoal production	30,000	50,000
	Support Lake Ngami Trust to optimize returns from the lake's fisheries and bird tourism potential.	15,000	10,000
	Rehabilitate Shakawe & Maun Nurseries	15,000	10,000
	Organise Lake Ngami Fishing Challenge	25,000	30,000
	Organise Tsodilo Hills Challenge	25,000	30,000
1.4 Fire management strategy is piloted	Refresher training of fire management training for 12 fire management teams in 12 villages	20,000	20,000
1.5: System for monitoring of range condition and productivity is in place	Document lessons learned	10,000	50,000
1.3: Bush-control program is piloted and provides financial incentives for controlled bush clearance	Purchase equipment for bush control to be used for Lake Ngami and Nxaraga community Ranches.	25,000	50,000
2.2: Improved access of farmers to markets for livestock products	Finalize NAMA feasibility study. Support NAMA to secure funds to build community abattoir in Sehithwa.	60,000	50,000
Total ASL requested			300,000

Approved Annual Workplan and Budget 2018	
	Page 37 of 42

						Ш				Resources (
Component	Activity / Output/Result	Baseline, indicators & targets	Activities	Implementing Partner	Q1	Q2	Q3	Q4 Responsible UN Agency	Funding Target	Funded UN	Funded Gov	Total	
Project Management Support	Incresed awareness of the	Baseline: 1st PSC meeting held in 2015	Hold quarterly PSC meetings	PMU									
	project in Ngamiland	Indicator: Minutes of PSC meetings											
		Target: 4 PSC meetings			Х	Х	Х	X		12)	12
		Baseline: 1st TRG meeting held in 2016	Hold regular TRG meetings	PMU									
		Indicator: Minutes of TRG meetings											
		Target: At least 4 TRG meetings											
					l								
		0 11 4 15 11 0 11 11		D1 41 1	Х	Х	Х	X		10	0	'	10
		Baseline: 1st Full Council meeting		PMU									
		attended in 2016	present updates to pre-planned										
		Indicator: Minutes of meetings Target: At least 8 meetings	& scheduled meetings for key partners (DLUPU, DDC, Full										
		raiget. At least o meetings	Council)		x	x	, I	x		0		,	O
		Baseline: 1st publicity material	Develop and disseminte	PMU	^	^	^	^		-		1	
		produced in 2016	knowledge products &	FIVIO									
		Indicator: Publicity material log	information material on the										
		register	Project to a wide range of										
		Target: 1000 stakeholders given	stakeholders. Publicise Project										
		publicity materials; 10 media articles	activities in public media (Radio,										
		publicity materials, 10 media articles	TV, Print Media and UNDP										
			Website)		×	х	х	x		28		,	28
		Baseline: No gender Analysis for	Undertake Gender Analysis for		^	^	^	A .		20			
		Project. Indicator: Gender Analysis	the Project										
		Report Target: 1 Gender Analysis Study	ine rroject										
		The port range to a condent many sis stady			x	х				20	,		20
					ř.								
								Output Sub total					70
Component 1 Effective range	1.1 Local level land use plans	Baseline: 0 land use plans	Finalize Local level land use plans	TLB. DLUPU									_
-		Indicator: Land use plan reports	for Lake Ngami and Tsodilo.	,									
improves range condition and		Target: 3 land use plans	Prepare Management Plans for										
flow of ecosystem services to			Lake Ngami and Nxaraga Trust										
support livelihoods of local			Ranches										
communities in Ngamiland													
, and the second													
					х	х	х			50)	50
		Baseline: 0 land use plans	Disseminate Template for	TLB, DLUPU, PMU									
		Indicator: Workshop reports &	Ranches management Plans &										
		minutes of meetings	Lake Ngami and Tsodilo Land Use										
		Target: 20 different stakeholder	Plans										
		groups			х	х	х			10) ()	10
		Baseline: Limited understanding of	Capacity building on environment	PMU, BEAPA, ORI,									
		Environmental management principles	management principles for TRG	DFRR, DCP, DAP, TLB									
		Indicator: Training reports Target: 20											
		TRG members trained											
					Х					10	()	10
	1			1	l			Output Sub total	1				70

1.3 !	range Deceling Agricultural and Cirling	Durahasa staraga aguiner	INT NICONICO PARIL	1	1	Т			1	1	1
1.2. Improved		Purchase storage equipment to	LNT, NCONGO, PMU								
management a		enable Lake Ngami Trust to									
livelihood syste	ems are piloted Indicator: Income from sale of fire	improve wood and charcoal									
	wood	production									
	Target: 1000 tonnes of fire wood										
	havested and sold; 100 tonnes of										
	charcoal / briquettes / produced			х	х				35	0	35
	Baseline: Extensive Ranch	Remove bush encroachment	HRA, PMU								
	management	around water points, kraals and	, , , , , , , , , , , , , , , , , , , ,								
	Indicator: Management Plan	along roads in the control farms									
		along roads in the control farms									
	Target: 50% reduction in bush										
	encroachment			×	Х	х	_x		5	0	5
	Baseline: Hands-off low investment	Support communal farmers to	NAMA, PMU	 ^		<u> </u>	^			Ü	
	l l	enter into conservation	INAIVIA, FIVIO								
	pastoral system										
	Indicator: Training workshop reports	agreements to improve their									
	Target: 50% reduction in bush	rangeland.									
	encroachment for selected areas										
				х	Х	х			20	0	20
	Baseline: Conventional soil tilling	Support communal farmers with	DCP, NCONGO	T							
	ploughing Indicator: On farm training										
	workshop reports Target: 50%	conservation agriculture.									
		conscivation agriculture.									
	increase in crop yeild			l.,	l.,	l.,					
				+-	Х	Х			10	0	10
	Baseline: Uncontrolled fishing &	Support Lake Ngami Trust to	LNT, NWDC, BTO, DoT	8							
	avitourism Indicator: Income from	optimize returns from the lake's									
	fishing and Avitourism Target: 100	fisheries and bird tourism									
	people employed in Fishing &	potential.									
	Avitourism										
				Х	Х	Х	X		10	0	10
	Baseline: Use of dead bush fencing	Pilot usage of live fences around	DFRR, PMU								
	Indicator: Increased vegetation cover	home steads and gardens/fields									
	Target: 100,000 seedlings produced by										
	DFRR Nurseries & Back yard Nurseries										
				Х	Х	Х	X		5	0	5
	Baseline: Use of dead bush fencing	Rehabilitate Lake Ngami riparian	DFRR, LNT	1					I		1
	Indicator: Increased vegetation cover	vegetation									
	Target: 100,000 seedlings produced by										
	DFRR Nurseries & Back yard Nurseries										
	, and a series			V	х	v	x		5	0	_
	Pacolino: No quanto et Lake Nese:	Organico Lako Ngami Fishin-	LNCT, BTO, DoT,	+^	^	^	^		3	U	3
	Baseline: No events at Lake Ngami	Organise Lake Ngami Fishing									
	Indicator: increased awareness of lake	Challenge	DWNP, Private Sector								
	Ngami Angling Target: 100 Anglers to										
	attend										
				Х	Х				20	0	20
	Baseline: No events at Tsodilo Hills	Organise Tsodilo Hills Challenge	TCT, DNMM, BTO, DoT	,	Î						
	Indicator: increased awareness of		Diamond Trust								
	Tsodilo Hills Target: 200 paricipants										
	Target. 200 paricipants										
				Х	Х	Х			20	0	20
							Output Sub total				130
		1	-	—	Ь.	Ц_	Output Sub total				130

14	L.3: Bush-control program is	Baseline: 0 Equipment for vegetation	Purchase equipment for bush	LNT, NCONGO, PMU,	Г	Т	Г	Г					\neg
				DFRR									
15	•	removal Indicator: Increased grass	control to be used for Lake	DEKK									
		cover Target: 400Ha cleared of bush	Ngami and Nxaraga community		l.,						_		
C		encroachment	Ranches.		Х	Х		_		50	0		50
		Baseline: Bush encroachment species	1 ' ' '	HRA, PMU, DFRR, DAP									
		Indicator: Increased grass cover	bush encroachment species										
		Target: 4000Ha cleared of bush	within the Control farms										
		encroachment			Х	Х	Х	Х		10	0		10
		Baseline: 0 Employees for bush	Engagement of Ipelegeng	NWDC, TA, VDCs, PMU,									
		encroachment clearance Indicator:	workers in bush encroachment	NWDC									
		Income from bush clearance Target:	removal in communal rangelands										
		100 people employed	in Sehithwa and Tsodilo areas										
					x	х	x	x		10	0		10
					Ë			Ť				_	Ť
									Output Sub total				70
1	A Eiro managoment stratem	Baseline: No fire fighting equipment	Purchase of fire fighting	DFRR, PMU		\vdash		\vdash	Carpat Sab total				-/-
				DFKK, PIVIO									
lis lis	•	and protective clothing Indicator:	equipment and protective										
		Frequency of fires reduce by 50%	clothing for 4 fire management										
		Target: 11 Fire management teams	teams										
		fully equipped			l.,	.,	.,	x			0		
					Х	Х	Х	X		50	0		50
		Baseline: 12 Fire management teams	Refresher training of fire	DFRR, PMU									
		trained Indicator: Frequency of fires	management training for 12 fire										
		reduce by 50% Target: 200 people	management teams in 12 villages										
		trained in fire management				Х	Х			20	0		20
									Output Sub total				70
					\vdash								
1	1.5: System for monitoring of	Baseline: No monitoring of CA	Publish and dissiminate MOMS	ORI, DCP, PMU	1								-
		production Indicator: MOMS Logbook		OKI, DCF, FIVIO									
ļ.	productivity is in place	reports Target: 60 CA farmers trained	Agriculture Farmers		l			l.,			_		
		in MOMS			X	Х	X	Х		10	0		10
		Baseline: No monitoring of livestock	Publish and dissiminate MOMS	ORI, DAP, PMU									
			data from livestock Farmers										
		reports Target: 100 pastoral farmers											
		trained in MOMS			Х	Х	Χ	Х		10	0		10
	<u> </u>	Baseline: No awareness MOMS	Document lessons learned from	PMU									
		Indicator: Lessons learned reports	MOMS										
		Target: 1 publication on lessons											
		learned			x	х	x	x		10	0		10
					Ë	Ť.	Ë	Ë		10			
									Outside Sub-Asstal				20
									Output Sub total				30

					-	_	_		1			
Component 2: Effective	2.1 - A regional multi-	Baseline: 0 Platforms for dialogue	Conduct four community based	DEA, OWMC						1		
resource governance	stakeholder forum for	Indicator: Minutes of meetings and	dialogues on SLM issues for	Agriculture sub-								
frameworks and markets	facilitating a dialogue on SLM	dialogues and shared documents and	Shorobe, Sehithwa, Gumare	committee, MENT,								
provide incentives for livestock		reports Target: 2 MSF	Shakawe & Seronga clusters	MoADFS, Tribal,								
off-take and compliance with		meetings for 2018		Farmers Associations	Х	Х	Х	x		35	0	35
		Baseline: 0 Platforms for dialogue	Conduct 2 District/Regional level	DEA, OWMC								
		Indicator: Minutes of meetings and	dialogues on SLM in Maun	Agriculture sub-								
		dialogues and shared documents and		committee, NWDC								
		reports Target: 2 MSF		MENT, MoADFS, Tribal,								
		meetings for 2018		Farmers Associations								
						Х		X		25	0	25
								Output Sub total				60
	2.2: Improved access of	Baseline: 1, BMC is the only beef	Benchmarking with abattoirs of	3 Farmers								
	farmers to markets for	marketer. Indicator:minutes from	neighbouring countries e.g	Associations, DAP,								
	livestock products	and Back to office trip reports and	Namibia and South Africa to	DVS,NWDC								
	,	shared documents and reports	appreciate supply chain and	,								
		Target:2 benchmarking trips for 2017	downstream industries									
			associated with abattoirs			х				20	0	20
		Baseline: No study on community run	Finalize NAMA feasibility study.	NAMA, MoFAIC, MTI,								
		small stock abbatoir and CBT in	Support NAMA to secure funds to									
		Ngamiland/ red Zone Indicator:	build community abattoir in	Agribusiness,								
		Feasibility study Target: 1 feasibility	Sehithwa.	Commercial banks								
		study on Community run abattoir for	Senitriwa.	Commercial banks								
		2017			l _v	х	v			60	0	60
		Baseline: 13% & 7% beef measles	Conduct Beef measles	BMC, DVS, MoH, DAP,	<u> </u>		_			- 00		00
		prevalence from communal areas and		Farmers Associations								
		Ranches respectively . Indicator:	eradication campaign	Tarriers Associations								
		Decreased Beef measles prevalence										
		· ·										
		Target: Deworming of Cattle Herders,			l,		,	v		10	0	10
		Children & Dogs	Promote shift from cattle hot	BMC, DVS, DAP,	1×	Х	^	۸		10	0	10
		Baseline: 100% hot breeding prevalence . Indicator: Increased		Farmers Associations								
		i.	branding to ear tags	raimers Associations						1		
		uptake of ear tagging Target: 30% and								1		
		10% ear tagging uptake in Ranches and								1		
		Communal areas respectively			_			.,			_	
				 	X	Χ	Х	X		10	0	10
										1		
										1		
								Output Sub total				100

TOTALS	1	1	1	1	1 1	1 1			l l	1	
TOTALC								Output Sub total			20
						х	х		10	0	10
		in Zimbabwe and Italy as learnt from the 2015 Zimbabwe benchmarking trip. Indicator: Zimbabwe Benchmarking report. Target: 2 benchmarking trips in SADC and abroad to facilitate acquisition of market for non-meat byproducts in 2018.	to SADC countries and abroad	AGRIBUSINESS, DVS, LEA							
	2.4: Product placement secured in local and regional markets (supported through BMC co-financing)	Baseline: 2 Potential markets in Mozambiques and Angola as indicated by BMC. Indicator: Information on CBT. Target:2 benchmarking trips in SADC and abroad to facilitate acquisition of beef market in 2018. Baseline: 2 Potential market of hides		PMU, BMC, DAP, MTI, AGRIBUSINESS, DVS, LEA PMU, BMC, DAP, MTI,		x	x		10	0	10
								Output Sub total			40
		Baseline: 1 Skills inventory on tanners undertaken in 2015 Indicator: Report on the trained community members Target: 2 community cluster groups(enterprises) with 5 members trading on tanning by 2018.	Skills improvement training for processing hides (10 community members)	DAP, NWDC, LEA, CBOs, NCONGO		x	x		20	0	20
	2.3: Processing plant in Ngamiland increases quantity and variety of locally processed beef products, allowing higher sales of livestock products and offtake (supported through BMC cofinancing)	Indicator:reports from private abbatoirs and hides collection centres Target: 4 hides collection centres by end of 2018.	, 0	DAP, NWDC, DEA & TRIBAL, CBOS	x	x	x	X	20	0	20